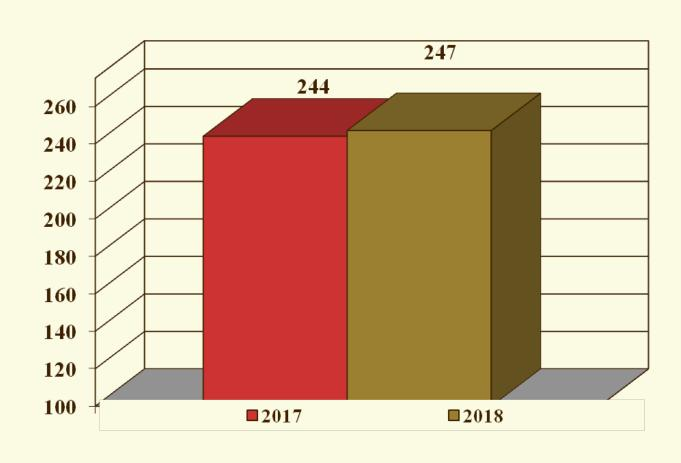
### Auction Industry Survey

For the Year Ended December 31, 2018



for the National Auto Auction Association

## 2018 Auction Industry Survey Participation

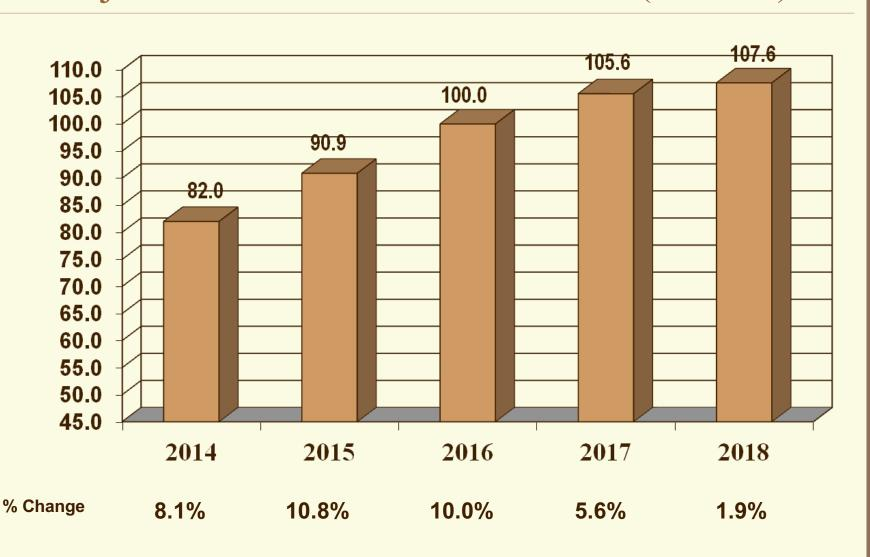


Response Rate

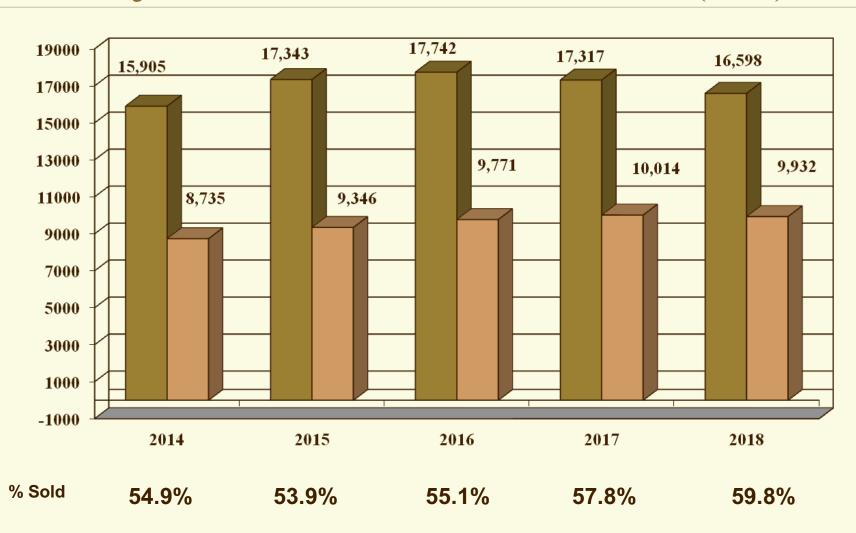
71%

**72%** 

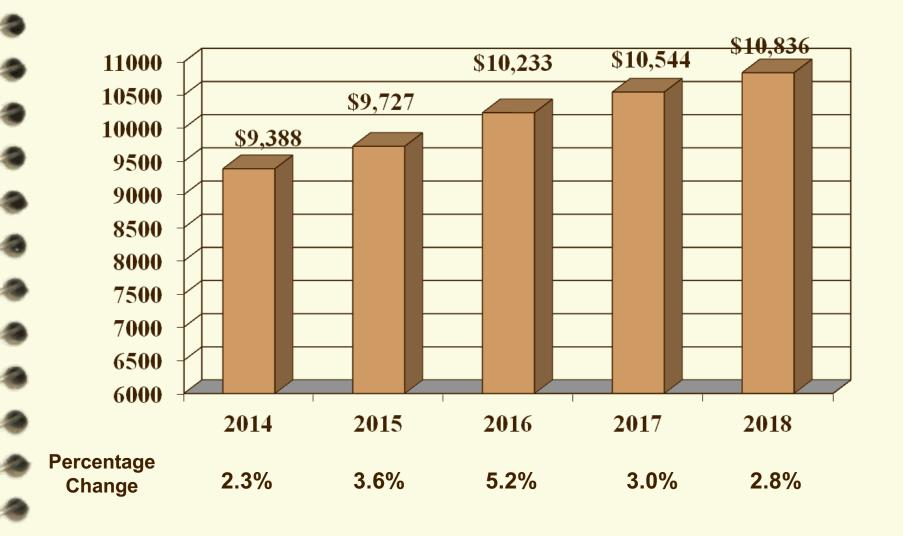
## 2018 Auction Industry Survey Projected Gross Value of Units Sold (Billions)



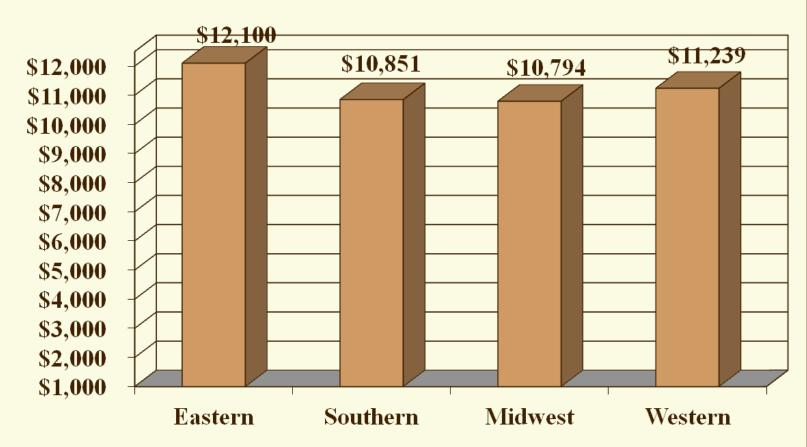
#### 2018 Auction Industry Survey Projected Units Entered and Sold (000)



# 2018 Auction Industry Survey Projected Average Price Per Unit

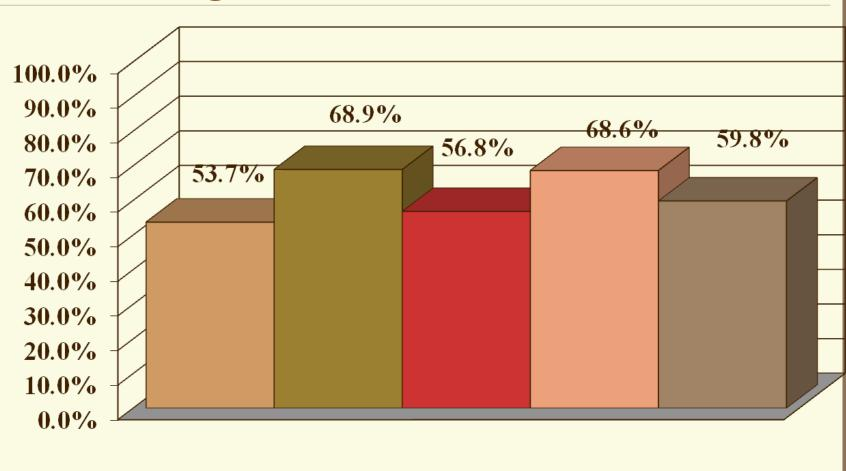


### 2018 Auction Industry Survey Average Price Per Unit By Chapter



Based on Actual Data Received

### 2018 Auction Industry Survey Percentage of Units Sold to Entered



■ Finance & Fleet ■ Manufacturer

**■** Other

**■** Overall

**■** Dealer consignment

### 2018 Auction Industry Survey Supplemental Data

<b>√</b> /	Average	Vehicle	<b>Price</b>	per	<b>Internet Sale:</b>
------------	---------	---------	--------------	-----	-----------------------

_	On Line Only Auctions	\$18,081
_	Simulcasting	\$15,113

<b>√</b>	Average Auctioneer Pay	\$704
<b>√</b>	Average Increase in Liability Insurance	4%
<b>√</b>	Average Increase in Healthcare Insurance	8%
<b>√</b>	Average Increase in Workers Comp	-2%
<b>√</b>	Average charitable contribution per auction	\$15,060
1	Median charitable contribution per auction	\$6,025